


- / Innovative and statically optimised short rail system that is quick and easy to mount
- / Universal module clamps and suitable for portrait and landscape orientation
- / 5° elevation with MiniFive: significantly more output thanks to improved ventilation and optimised module angle
- / Optimised for storage and transport














The MiniRail System allows portrait and landscape mounting in the form of grid mounting thanks to the universal module clamps, which are rotatable by 90°.

Components



MiniRail

/ Landscape and portrait mounting with MiniClamp MC/EC



MiniClamp MC/EC 30 - 50 mm

/ Universal module clamp

/ Clamp is rotatable



Self-tapping screws

/ Included in MiniRail MC/EC set

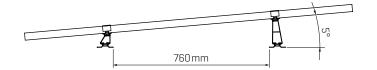
/ With sealing washers





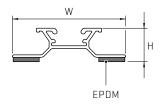
MiniFive front and end

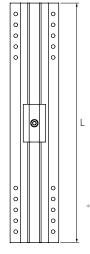
- / Single-sided, easy elevation with insertable supporting element
- / Improved ventilation and higher yield
- / Optimised module angle
- / Portrait and landscape mounting possible



Technical data

	MiniRail System
Scope of application	Pitched roofs with trapezoidal sheet metal or sandwich panels Roof inclination: 5 - 75°
Fastening type / roof fixture	Screws in roofing with self-tapping thin sheet screws
Requirements	Sheet thickness: ≥ 0.5 mm steel or aluminium Sandwich panel: Approval from manufacturer required Crest width: At least 22 mm * Crest spacing: 101 - 350 mm depending on crest width Flush area surrounding the bore hole: Ø ≥ 20 mm Module frame height: 30 - 50 mm
Module orientation	Vertical or horizontal
Material	Aluminium (EN AW-6063 T66 / EN AW-6082 T6); EPDM
Dimensions MiniRail W × H × L [mm]	78.2×23×385
Elevation with MiniFive	approx. 5°





* The project-specific minimum high crest width dimension can be found in the Base report.